STORI





Our STORI

Why STORI?	02
The STORI way	03
Range options	08
Be inspired	10
Real stories	1:
Colour palette	179

Finishing touches

Storage solutions	138
Handles	154
Handleless rails	162
Furniture legs	163
Lighting	164
Door selector	182
Door care & maintenance	18

Beyond the kitchen

Living spaces	16
Bedrooms	17

Ranges

Arrington Inframe effect Belgravia Inframe shaker Clifden Narrow shaker Dawson Narrow shaker Ellesmere Inframe effect Ferro Slab Florence Shaker Harborne Shaker, integrated handle Jacobsen Inframe, raised centre panel Jefferson Raised centre panel Kelso Slab Kensington Shaker Madison Shaker Madison Shaker Rezana Slab Strada Gloss Slab, integrated J-handle Strada Matte Slab, integrated J-handle Tavola Slab Wakefield Shaker Winslow Inframe effect Zola Gloss Slab Zola Matte Slab Zola Matte Slab Zola Soft-Matte 126 Zola Soft-Matte 127 Zola Soft-Matte	Aldana Narrow shaker	12
Belgravia Inframe shaker Clifden Narrow shaker Dawson Narrow shaker Ellesmere Inframe effect Ferro Slab Florence Shaker Georgia Shaker Harborne Shaker, integrated handle Jacobsen Inframe, raised centre panel Jefferson Raised centre panel Kelso Slab Kensington Shaker Madison Shaker Rezana Slab Strada Gloss Slab, integrated J-handle Strada Matte Slab, integrated J-handle Tavola Slab Wakefield Shaker Winslow Inframe effect Zola Gloss Slab Zola Matte Slab Zola Soft-Matte 126 Zola Soft-Matte 127 Zola Soft-Matte 128 Zola Soft-Matte 138 Zola Soft-Matte	Arrington	18
Clifden Narrow shaker Dawson Narrow shaker Ellesmere Inframe effect Ferro Slab Florence Shaker Georgia Shaker Harborne Shaker, integrated handle Jacobsen Inframe, raised centre panel Jefferson Raised centre panel Kelso Slab Kensington Shaker Madison Shaker Rezana Slab Strada Gloss Slab, integrated J-handle Strada Matte Slab, integrated J-handle Tavola Slab Wakefield Shaker Winslow Inframe effect Zola Gloss Slab Zola Matte Slab Zola Soft-Matte 126 Zola Soft-Matte 137 Zola Soft-Matte	Belgravia	24
Dawson Narrow shaker Ellesmere Inframe effect Ferro Slab Florence Shaker Georgia Shaker Harborne Shaker, integrated handle Jacobsen Inframe, raised centre panel Jefferson Raised centre panel Kelso Slab Kensington Shaker Madison Shaker Rezana Slab Strada Gloss Slab, integrated J-handle Strada Matte Slab, integrated J-handle Tavola Slab Wakefield Shaker Winslow Inframe effect Zola Gloss Slab Zola Matte Slab Zola Soft-Matte 126 Zola Soft-Matte 127 Zola Soft-Matte 128 Zola Soft-Matte 128 Zola Soft-Matte 132 Zola Soft-Matte 132	Clifden	30
Ellesmere Inframe effect Ferro Slab Florence Shaker Georgia Shaker Harborne Shaker, integrated handle Jacobsen Inframe, raised centre panel Jefferson Raised centre panel Kelso Slab Kensington Shaker Madison Shaker Madison Shaker Rezana Slab Strada Gloss Slab, integrated J-handle Strada Matte Slab, integrated J-handle Tavola Slab Wakefield Shaker Winslow Inframe effect Zola Gloss Slab Zola Matte Slab Zola Soft-Matte 126 Zola Soft-Matte 127 Zola Soft-Matte 128 Zola Soft-Matte 138 Zola Soft-Matte	Dawson	30
Ferro Slab Florence Shaker Georgia Shaker Harborne Gacobsen Gacobsen Inframe, raised centre panel Jefferson Raised centre panel Kelso Slab Kensington Shaker Madison Shaker Madison Shaker Madison Shaker Strada Gloss Slab, integrated J-handle Strada Matte Slab, integrated J-handle Tavola Slab Wakefield 112 Shaker Winslow 116 Jola Gloss Slab Zola Gloss Slab Zola Soft-Matte 126 Zola Soft-Matte 126 Zola Soft-Matte 132	Ellesmere	42
Florence Shaker Georgia Shaker Harborne Shaker, integrated handle Jacobsen Inframe, raised centre panel Jefferson Raised centre panel Kelso Slab Kensington Shaker Madison Shaker Rezana Slab Strada Gloss Slab, integrated J-handle Strada Matte Slab, integrated J-handle Tavola Slab Wakefield Shaker Winslow Inframe effect Zola Gloss Slab Zola Matte Slab Zola Soft-Matte 126 Zola Soft-Matte 127 Zola Soft-Matte 128 Zola Soft-Matte 138 Zola Soft-Matte 138 Zola Soft-Matte	Ferro	48
Georgia Shaker Harborne Shaker, integrated handle Jacobsen Inframe, raised centre panel Jefferson Raised centre panel Kelso Slab Kensington Shaker Madison Shaker Mezana Slab Strada Gloss Slab, integrated J-handle Strada Matte Slab, integrated J-handle Tavola Slab Wakefield Shaker Winslow Inframe effect Zola Gloss Slab Zola Matte Slab Zola Soft-Matte Slab Zola Soft-Matte	Florence	52
Harborne Shaker, integrated handle Jacobsen Inframe, raised centre panel Jefferson Raised centre panel Kelso Slab Kensington Shaker Madison Shaker Rezana Slab Strada Gloss Slab, integrated J-handle Strada Matte Slab, integrated J-handle Tavola Slab Wakefield Shaker Winslow Inframe effect Zola Gloss Slab Zola Matte Slab Zola Soft-Matte 126 Zola Soft-Matte	Georgia	58
Jacobsen Inframe, raised centre panel Jefferson Raised centre panel Kelso Slab Kensington Shaker Madison Shaker Rezana Slab Strada Gloss Slab, integrated J-handle Strada Matte Slab, integrated J-handle Tavola Slab Wakefield Shaker Winslow Inframe effect Zola Gloss Slab Zola Matte Slab Zola Soft-Matte 132	Harborne	62
Jefferson Raised centre panel Kelso Slab Kensington Shaker Madison Shaker Rezana Slab Strada Gloss Slab, integrated J-handle Strada Matte Slab, integrated J-handle Tavola Slab Wakefield Shaker Winslow Inframe effect Zola Gloss Slab Zola Matte Slab Zola Soft-Matte 126 Zola Soft-Matte	Jacobsen	68
Kelso 78 Slab Kensington 82 Madison 88 Madison 88 Rezana 92 Slab Strada Gloss 96 Strada Matte 106 Slab, integrated J-handle Tavola Slab Wakefield 112 Shaker Winslow 118 Inframe effect Zola Gloss 126 Slab Zola Matte 126 Slab Zola Soft-Matte 132	Jefferson	74
Kensington Shaker Madison Shaker Rezana Slab Strada Gloss Slab, integrated J-handle Strada Matte Slab, integrated J-handle Tavola Slab Wakefield Shaker Winslow Inframe effect Zola Gloss Slab Zola Matte Slab Zola Soft-Matte 126 Zola Soft-Matte 132 Zola Soft-Matte 133	Kelso	78
Shaker Madison Shaker Rezana Slab Strada Gloss Slab, integrated J-handle Strada Matte Slab, integrated J-handle Tavola Slab Wakefield Shaker Winslow Inframe effect Zola Gloss Slab Zola Matte Slab Zola Soft-Matte 126 Zola Soft-Matte 132		01
Shaker Rezana Slab Strada Gloss Slab, integrated J-handle Strada Matte Slab, integrated J-handle Tavola Slab Wakefield Shaker Winslow Inframe effect Zola Gloss Slab Zola Matte Slab Zola Soft-Matte 132 Zola Soft-Matte		82
Slab Strada Gloss Slab, integrated J-handle Strada Matte Slab, integrated J-handle Tavola Slab Wakefield Shaker Winslow Inframe effect Zola Gloss Slab Zola Matte Slab Zola Soft-Matte 132		88
Slab, integrated J-handle Strada Matte Slab, integrated J-handle Tavola Slab Wakefield Shaker Winslow Inframe effect Zola Gloss Slab Zola Matte Slab Zola Soft-Matte 1100 1100 1100 1100 1100 1100 1100 1		92
Slab, integrated J-handle Tavola 106 Slab Wakefield 112 Shaker Winslow 118 Inframe effect Zola Gloss 124 Slab Zola Matte 126 Slab Zola Soft-Matte 132		90
Slab Wakefield 112 Shaker Winslow 118 Inframe effect Zola Gloss 124 Slab Zola Matte 126 Slab Zola Soft-Matte 132		100
Shaker Winslow 118 Inframe effect Zola Gloss 124 Slab Zola Matte 128 Slab Zola Soft-Matte 133		100
Winslow Inframe effect Zola Gloss Slab Zola Matte Slab Zola Soft-Matte 128		112
Slab Zola Matte 128 Slab Zola Soft-Matte 132	Winslow	118
Zola Matte 128 Slab Zola Soft-Matte 132	Zola Gloss	124
Zola Soft-Matte 132	Zola Matte	128
		132





30+ years of industry expertise

Providing you with a seamless experience.



Nationwide STORI approved retailers

Find one local to you.



Endless possibilities for any space

With an extensive collection for every style & budget.



Exceptional quality

You can trust with industry accreditations & warranties.



Sustainably responsible

From our material selection to our in-house processes.



The STORI way

When you're making an investment in your home, you want to know you're purchasing from an experwho cares about your project from your initial appointment right through to aftercare.

That's why we partner with selected independent retailers across UK & Ireland who are specifically appointed to provide you with a seamless, professional experience.

What to expect from your STORI retailer

Natural problem solvers

Our STORI retailers have a wealth of design experience and are skilled in crafting beautiful, yet practical spaces that will enhance both your daily life and your home's overall value Simply share your vision and they will expertly bring it to life.

Dedicated expertise

Your STORI retailer can also advise on various other aspects of your new space including worktops, appliances, and flooring.

They offer a bespoke service from the outset, matching your ideas with their knowledge to collectively transform any room in your home

Community connections


Your patronage keeps money circulating locally, fostering job creation and economic growth. Personalised experiences and genuine connections are prioritised, preserving your community's uniqueness and prosperity.


A one-stop shop

Many of our STORI retailers can provide you with a 'one-stop shop' for your entire project. Whether it's services such as electrics or plumbing, our retailers can manage your project from start to finish, to ensure a smoother process.



Scan here to find your nearest retaile







Range options



Express colours

Popular colours within selected ranges that are pre-finished and therefore available in a shorter time frame.



Paint to order

A large number of our ranges are suitable for painting, simply select any colour from our standard colour palette.

See page 179 for standard colour palette



Colour match

All our paintable ranges can be matched to a specified colour using BS (British Standard) or RAL (European Standard) colour references.



Stain to order

Selected ranges are suitable for staining, choose any shade from our standard stain palette.

See page 179 for stain options



Made to order

Alternative sizes or designer features are available to create a bespoke space.



Be inspired

We're here to help guide you on your journey in creating a new kitchen or living space. To gather further ideas for your project, you can browse our online image gallery which showcases our full collection.

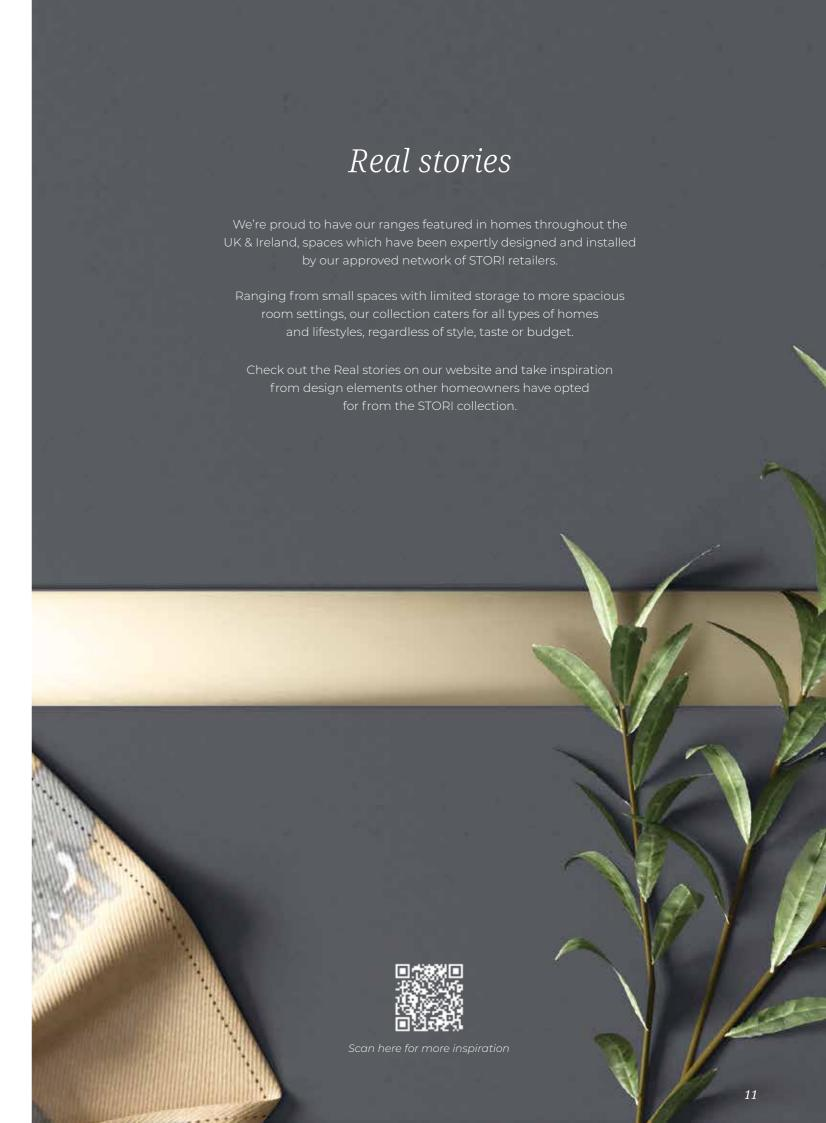
Simply filter by room type, style, finish and even colour to feed your imagination and create your ultimate wish list!



Have you featured STORI ranges in your home?

Share your STORI with us. Use the hashtag #StoriSpaces for a chance to be showcased.













The stunning simplicity of the Aldana shaker door is accentuated by its narrow frame. Its authentic painted woodgrain finish and wealth of accessories makes Aldana an ideal choice for both contemporary and traditional settings.

Handles: K1-330 & K1-331
Worktop & splashback: Calacatta Borghini Marble Slab









Express colours

Paint to order

Colour match

Made to order











The versatility of Aldana lends itself beautifully to other areas within the home. Features such as plain glazed frames, triple panel doors and decorative shelving creates impressive custom-built furniture, such as a media unit with integrated workstation as shown above.

Consider internal storage solutions to bring order to your kitchen. Maximise awkward spaces with the VS COR® Flex corner pull-out and the VS SUB® Slim base pull-out. For optimal organisation, a VS TAL® Gate Pro offers storage on both the door and cabinet.



Discover more





An understated narrow shaker style, Arrington is suited to both classic & contemporary settings. Its natural ash grain combined with a subtle line detail on the outer door frame adds richness to its design. Paired with its extensive selection of accessories, Arrington's versatility means that it can be the perfect backdrop to any room throughout your home.

Handles: K1-353 & K1-354
Worktop & splashback: Cosentino Dekton Stonika Taga







Paint to order

Colour match

Made to order











Blending flawlessly in other living spaces, Arrington can be customised to create stunning feature pieces which are stylish yet practical, such as this built-in drinks dresser with tall height cabinetry.

When it comes to accessing everyday items, opt for a range of cleverly designed storage options such as the VS COR® Flex corner pull-out and the VS TAL® Gate Pro tall larder pull-out.



Discover more







The epitome of elegance, Belgravia brings both style and substance to your home with its ornately detailed inframe design. Featuring a premium quality painted finish with visible woodgrain, and an exquisite selection of accessories, the design options are truly endless.

Handle: K1-313 Worktop & splashback: Brazilian Macaubas Quartzite Slab







Made to order

Paint to order

Colour match



Belgravia's sophistication can extend to other areas within the home to create a truly majestic space. Consider a walk-in pantry rich in design features including open shelving, x wine boxes and an oak ladder. A boot room can offer an abundance of storage space along with practical bench seating.



Discover more







Inspired by the simple beauty of the classic shaker design,
Clifden offers a unique twist by cleverly combining a slim frame
with a smooth painted finish to create something truly impeccable.
For an ultra-contemporary look, Clifden is also available
as a true handleless shaker.

Handles: K1-267 & K1-270

Worktop: Dekton Natural Collection Rem, Island: Solid Oak







Express colours

Paint to order

Colour match









From boot rooms to freestanding console tables, Clifden offers an abundance of design features such as beaded panelling, tall triple panel doors and glazed frames. Opt for a universal moulding to frame your door and drawerfronts if you wish to create the illusion of inframe furniture.



Discover more









Dawson's slim frame, with sloped internal profile and v-groove detailing offers a unique design that can adapt to suit both contemporary and traditional styling. Its smooth foil finish, available in six stunning colours, makes Dawson a durable yet stylish choice that will easily bring any space to life.

Handle: K1-391
Worktop & splashback: Kronospan Dark Terrazzo Marble
Postformed SU K102





Made to order

Express colours

See page 182 for full range options.











For a touch of decadent living incorporate a statement drinks dresser with feature frames and bi-fold doors.

Awkward, dark corners can be solved with the VS CORNERSTONE® Maxx corner pull-out while the VS TAL® Larder can easily store an abundance of everyday food items for ease of access.

A VS ENVI® Space XX Pro S integrated bin is an ideal way for concealing everyday household waste.



Discover more





A timeless classic; Ellesmere offers style in abundance.
Its unique construction creates the illusion of a true inframe with a more affordable price tag. Ellesmere's superior smooth matte painted finish and accessory collection creates a space that is perfect for everyday living.

Handle: K1-159
Worktop, splashback & open shelving: Calacatta Paonazzo





Paint to order

Colour match











Extend your kitchen design into your dining area with an exquisite drinks dresser featuring oak glass holders, bottle racks and bi-fold doors for a touch of luxury.


Tall narrow spaces can be maximised with a VS TAL® Larder and easily access everyday essentials with a VS COR® Flex corner pull-out.




Discover more











Ferro sports a spectacular finish to create something aesthetically unique. Its exclusive selection of metallic paints, available in smooth and weathered such as the Oxidised Copper showcased here, means Ferro can be utilised as an accent door and fused with more subtle styles.

Handle: K1-158, Handleless rail: Painted Lava Worktop: Silestone Cemento Spa Quartz



Made to order



Discover more





Featuring internal beading on the centre panel of this shaker style range, Florence offers a refreshing alternative to the classic shaker, further enhanced by a smooth matte painted finish.

Mix with various accessories and colours to achieve a space that is both stylish and affordable.

Handles: K1-273 & K1-277
Worktop: SapienStone Arabescato





Colour match

Paint to order









Whether it's chic bench seating to sit and unwind or a dedicated home office space, the design options available means Florence can be customised for any space you desire.



Discover more











A truly versatile design that lends itself to a range of styles from modern industrial to cosy traditional, the Georgia shaker range is ideal for those who like to experiment.

Its smooth matte painted finish and endless colours will have you spoilt for choice.

Handles: K1-261 & K1-264
Worktop: Neolith Calacatta CO1R





Colour match

Paint to order



Discover more





Combining the linear detailing of a handleless door with a subtle shaker frame and painted woodgrain finish, Harborne captures the true essence of traditional styling with a contemporary twist.

Worktop & splashback: Dekton REM in White







Express colours

Paint to order

Colour match









Harborne's seamless simplicity makes it the perfect choice for open plan living. Extending beyond the kitchen, a chic home office strikes a beautiful balance of form and function while the snug incorporates additional storage and seating.



Discover more







Truly traditional, Jacobsen's sophisticated inframe effect door design features a classic raised centre panel.

Boasting an authentic painted woodgrain finish and a wealth of feature accessories, Jacobsen is the perfect choice for those seeking an opulent, inviting space.

Handles: K1-359 & K1-360
Worktop & splashback: Caesarstone 5151 Empira White







Paint to order

Colour match

Made to order











Opt for an ornately designed Jacobsen sideboard to complement your kitchen and extend your style into a compact, functional home office.

For everyday convenience the VS SUB® Slim base pull-out neatly stores cleaning items while the VS CORNERSTONE® Maxx allows for pots and pans within easy reach.



Discover more





The quintessentially traditional design of the Jefferson door, with its raised centre panel and grain painted finish, exudes charm and sophistication. Choose from an extensive selection of both standard and made to order accessories for a kitchen that is totally unique.

Handle: K1-269 Worktop: Honed Marble







J



Paint to order Colour match Made to order

See page 183 for full range options.



Discover more











Striking the perfect balance of rich texture with its modern slab design, Kelso offers a unique real wood veneered finish with a dramatic ash grain. An exclusive selection of stains means it works beautifully on its own or as an accent door when paired with other contrasting designs and textures.

Handle: K1-204, Handleless rail: Aluminium
Furniture legs: Brushed Chrome, Worktop: Dekton Laos





Stain to order

Made to order



Discover more





With its v-groove shaker design, woodgrain effect foil finish, and selection of on-trend colours, Kensington is ideal for those seeking a stylish, yet durable kitchen that can withstand the busy demands of everyday living.

Handles: K1-357 & 358, Worktop: Silestone Nubula Halcyon, Splashback: Hoxton White Gloss Porcelain Tiles





Express colours

Made to order











From a dedicated walk-in pantry to bench seating occupying a boot room space, the hallmarks of Kensington makes it a timeless choice for any setting.

The VS COR® Flex offers a unique design that allows full optimisation of corners with four individual shelves, while the VS SUB® Larder offers a flexible solution for maximising narrow spaces to storing everyday food items.



Discover more









v-grooves makes an impressive statement with its classic detailing and comprehensive accessory selection.

Classic in both form and function, Madison will sit right at home in any sized space to bring you a kitchen that works hard but looks fabulous.

Handles: K1-256 & K1-258 Worktop: Dekton Kovik



Express colours



Paint to order





Colour match

Made to order

See page 184 for full range options.



Discover more





The unique cross scratched timber finish of the Rezana range and its exclusive selection of stains form the perfect ingredients for a rich, stylish space. The beauty of Rezana means it sits wonderfully on its own or can be perfectly paired with other ranges and finishes such as smooth matte painted or gloss.

Handle: K1-347 Worktop: Dekton Orix Ultra Compact



Stain to order

Made to order



Discover more













Make the ultimate contemporary style statement with the chic, handleless design of Strada Gloss. Featuring an exceptional mirror-like finish, choose from a selection of on-trend colours to create a stylish space which can extend to other areas beyond the kitchen.

Worktop: Corian Domino Terrazzo



Express colours



Discover more





A resounding favourite for those seeking a contemporary sanctuary, Strada Matte painted offers a silky, durable finish.

Coupled with Strada's cutting-edge design and extensive colour options, you have a design that meets your practical needs as well as your aesthetic demands.

Worktop & upstand: Silestone White Arabesque







Express colours

Paint to order

Colour match











Strada's mimimalist design creates endless possibilities when it comes to devising beautiful spaces within the kitchen and beyond. A streamlined home office creates a stylish yet practical space.


Behind the exterior, consider the VS CORNERSTONE® Maxx corner pull-out to house heavy pots and pans and a VS TAL® Gate pull-out for everyday food items.



Discover more







Create a sense of sophisticated minimalism with the simplicity of Tavola. The horizontal oak veneer woodgrain works in harmony with the understated slab door design which can be styled as handleless or paired with a wealth of handle options to create a chic, yet welcoming space.

Handleless rail: Graphite, Worktop: Dekton Rem Smooth Matte White, Splashback: Iggy White Gloss Porcelain mosaic tiles



Paint to order



Colour match



Stain to order



Made to order

See page 185 for full range options.









Tavola's adaptability enables design features such as open shelving and wall panelling to be incorporated to achieve a chic, interesting space for other living zones.

Blend the exterior and the interior with a VS SUB® Larder pull-out in a complementary Planero Lava finish, a flexible solution to maximise narrow spaces. A VS TAL® Larder pull-out means everyday items are visible and accessible from both sides of the cabinet.



Discover more





Characterised by the internal moulding surrounding its centre panel, woodgrain finish and extensive choice of accessories, Wakefield gives you a variety of options when designing a space to your exact requirements.

> Handles: K1-268 & K1-271 Worktop: Dekton Fossil











Express colours

Paint to order

Colour match

Made to order

See page 185 for full range options.










For a cohesive design in an open plan living space,
Wakefield can be featured in the form of complementary
freestanding furniture. Media units and coffee tables can
be created to blend perfectly with the overall
aesthetic of the space.



Discover more







The sophisticated Winslow incorporates a wealth of design features for a luxurious look without the price tag.

It's inframe effect door style with beaded centre panel works beautifully with its painted woodgrain finish to create a superior, homely space.

Handles: K1-309, K1-310 & K1-311
Worktop & splashback: Viola Blue collection








Paint to order Colour match

Made to order









Winslow's splendid design offers a luxuriant feel aptly suited to other areas in the home; from a timeless, practical pantry to a homely living area and combined workstation.

Bring beauty to the inside with a selection of ergonomically designed storage solutions. The VS TAL® Gate Pro pull-out provides ample storage with height adjustable shelving while the VS CORNERSTONE® Maxx optimises cumbersome corners.



Discover more





Visually stunning Zola Gloss provides a mirror-like finish that will complement any space it occupies. Available in six trendy shades, this range provides the perfect blank canvas to which you can inject your own personality and style.

Handleless rail: Aluminium painted Dust Grey Worktop: Silestone Marengo Quartz



Express colours



Discover more













The smooth matte painted finish and understated design of Zola Matte creates the perfect base for a seamless, linear look including a handleless rail option.

Ideal for open plan living, side tables and media units are some examples of what can be created for freestanding furniture pieces.

Handle: K1-280, Furniture legs: Brushed Chrome Worktop: Dekton Fossil





Paint to order

Colour match



Discover more





The adaptability of Zola's slab design allows for a wealth of possibilities to create the ultimate modern space.

The soft-matte foil finish, available in seven popular colours, makes Zola Soft-Matte the ideal choice for those wanting to achieve a stylish yet practical space.

Handleless rail: Aluminium Worktop & upstand: Silestone Royal Reef





Express colours

Made to order









A multi-functional island offers additional worktop space and spacious drawers for additional storage, enhancing the kitchen's seamlessly sleek aesthetic.

Incorporate practical storage solutions like the VS TAL® Larder pull-out to ensure your space is both organised and effortlessly chic.



Discover more





Optimal organisation

Optimise every inch of your cabinetry with cleverly designed storage solutions that will transform how you use your space. Created to organise a range of items from cookware to cleaning products, any essential will be easily visible and accessible with minimal effort.

With a variety of style options on offer, you can select one that suits you and your design ensuring the inside of your cabinetry is just as beautiful as the outside.



Scan here to discover Storage solutions

Oak storage

Add a luxurious dimension to your kitchen with the inclusion of solid Oak storage. Ranging from cutlery inserts and spice drawers to larger pantry units and larders, you can completely transform the way your kitchen operates by creating organised areas that allow you to locate everything you need easily.

Feature units

Solid Oak tray set featuring spice drawer

Dovetail Drawers & Inserts



Bespoke cutlery insert trays will organise your utensils to ensure everything you need is at hand.



Deep pan drawers allow you to arrange pots and pans so that they are readily accessible.



Image opposite: Larder unit with wine glass holder, wine rack and specialised scalloped edge drawers that allow you to view contents easily.

Contemporary storage

Delivering 'German engineering excellence' for over 60 years, Vauth-Sagel is a trusted brand within the kitchen furniture industry.

Focusing on combining superior design with functionality, STORI is proud to partner with Vauth-Sagel to bring you a versatile selection of pull-out storage and bins.

Each product has been carefully considered to ensure every inch of space is utilised with a choice of sizes, innovative shelf designs and on trend finishes to suit your kitchen design.









Corner pull-outs

Discover the wonders of clever yet stylish corner storage, where every essential is easily visible and accessible. With soft closure and a seamless pull out motion, you can utilise every inch of space, effortlessly.



VS CORNERSTONE® Maxx in Premea Platinum/White features Platinum powder coated rails and White base.

VS CORNERSTONE® Maxx

VS CORNERSTONE® Maxx offers two high load capacity shelves ideal for heavy pots and pans and even small kitchen appliances. The clever L shape design extends forward and ensures access to adjacent cabinets.

Load capacity: 50kg (25kg per shelf). **Finishes available:** Premea Platinum/White, Premea Lava and Planero Lava.



 ${\rm VS\,COR^0\,Flex}$ in Planero Lava features Lava powder coated steel sides with Lava base.

VS COR® Flex

VS COR® Flex mechanism includes 4 storage shelves that slide out offering complete visibility and access to the cupboard's contents at once. An integrated locking system ensures no accidental closing of shelves, clashing of cabinets or blocking of adjacent cabinets.

Load capacity: 32kg (8kg per shelf).
Finishes available: Saphir Platinum, Premea Platinum/
White, Premea Lava and Planero Lava.

Shown left: VS CORNERSTONE® Maxx in Planero Lava features Lava powder coated rails and Lava base.

Tall larder pull-outs

Gone are the days of digging through your cabinet to find what you need. Clever pull-out larders offer practical storage, showcasing all items in seconds as multiple shelves are transported out with one pull. Smooth and silent closing ensures no rattling of contents.

VS TAL® Larder



VS TAL® Larder in Planero Lava features Lava powder coated steel sides with Lava base.

VS TAL® Gate



VS TAL® Gate in Premea Lava features powder coated Lava rail with Lava base.

VS TAL® Gate Pro



VS TAL® Gate Pro in Platinum/White features powder coated Platinum rail with White base.



VS TAL® Larder

Fixed to the door this elegant larder system offers impressive storage capacity for tall, slim cabinets. Incorporating a full extension central runner you get full visbility of the shelves from both sides. Opt for Power assisted opening and the larder will continue to open automatically with one gentle pull.

Load capacity: 80kg (16kg per shelf).
Finishes available: Saphir Platinum,
Premea Platinum/White, Premea Lava,
and Planero Lava.

VS TAL® Gate

The VS TAL® Gate pull-out larder provides maximum storage and easy access where one pull reveals the entire contents of the cabinet.

Load capacity: 75kg (15kg per shelf).

Finishes available: Premea Platinum/White,
Premea Lava, and Planero Lava.

VS TAL® Gate Pro

The VS TAL® Gate Pro packs storage into the cabinet as well as the door for optimal utilisation of space and easy access to items. All shelves open simultaneously to easily locate items and 5 height adjustable shelves on door and in cabinet can be adjusted to suit various items.

High load capacity: cabinet 100kg (20kg per shelf), door 25kg (5kg per shelf).

Finishes available: Premea Platinum/White, Premea Lava, and Planero Lava.

 ${\bf Shown\ right: VS\ TAL^{\oplus}\ Gate\ in\ Planero\ Lava\ features\ Lava\ powder\ coated\ steel\ sides\ with\ Lava\ base.}$

Base pull-outs

The VS SUB® Slim and VS SUB® Larder offer a flexible solution for narrow spaces, making maximum use of space in kitchen designs.

Attached to the door, the two shelves slide forward on a central runner, giving access from both sides. Integrated soft closure as standard ensures no rattling with a smooth and silent motion.

Finishes available: Premea Platinum, Premea Lava and Planero Lava.



 ${\rm VS\,SUB^0\,Slim}$ in Planero Lava features Lava powder coated steel sides and Lava MFC base.



 $\mbox{VS SUB}\mbox{\$ Slim in Premea Platinum features Platinum powder coated rails and Silver metal base.}$



 ${\sf VS\,SUB^{\$}\,Larder\,in\,Planero\,Lava\,features\,powder\,coated\,steel\,sides\,with\,Lava\,base}.$



VS SUB® Larder in Premea Lava features powder coated Lava rail with Lava base.

Finishes available: Saphir Platinum, Premea Platinum/White, Premea Lava and Planero Lava.



Pull-out bins

Even waste needs space! Integrate your bin into your cabinets with the VS ENVI® Space XX Pro & Pro S collection, offering the perfect solution with a choice of widths, Light Grey & Lava Grey finishes and generous bin capacities.

Featuring full front and rear bin accessibility with a soft close motion, each compartment utilises the full width of the cabinet. Easily access handles on each bin for effortless removal. Capacities of up to 91 litres available.



VS ENVI® Space XX Pro S in 85 litre, featuring 2 x 32 litre bins plus 1 x 21 litre bin suitable for 600mm wide cabinets. Shown in Lava Grey.



VS ENVI® Space XX Pro S 44 litre capacity option, suitable for 400mm wide cabinets. Shown in Lava Grey.




VS ENVI® Space XX Pro S 32 litre capacity option, suitable for 300mm wide cabinets. Shown in Lava Grev.

Shown left: VS $ENVI^{\oplus}$ Space XX Pro S 88 litre, featuring 2 x 44 litre bins suitable for 600mm wide cabinets. Shown in Lava Grey.




Handles

Consider a variety of finishes, from polished chrome to the neutral warmth of nickel or stark contrast of black. Embrace the diverse design options, opt for square knobs, shapely cup handles or textured bar handles to name a few.



156







54 SATIN NICKEL D-HANDLE: K1-259

55 SATIN NICKEL KNOB: K1-257



44 BRUSHED SATIN BRASS KNOB: K1-305 46 AMERICAN COPPER KNOB: K1-199



56 BLACK NICKEL CUP HANDLE: K1-256

57 BLACK NICKEL D-HANDLE: K1-260

58 BLACK NICKEL KNOB: K1-258







69 POLISHED BRASS CUP HANDLE: K1-192

70 POLISHED BRASS CUP HANDLE: K1-194





71 ANTIQUE BRASS BAR HANDLE: KI-328/329 (Available in various lengths) (Available in various lengths) (Available in various lengths) 72 ANTIQUE BRASS T-BAR: K1-327 74 MATTE BLACK T-BAR: K1-330



76 BRUSHED NICKEL T-BAR: K1-369

67 POLISHED NICKEL CUP HANDLE: K1-191

68 POLISHED NICKEL CUP HANDLE: K1-193



78 ANTIQUE BRASS T-BAR: K1-363




80 MATTE BLACK T-BAR: K1-366



82 CHROME T-BAR: K1-378



- 83 BRUSHED NICKEL BAR HANDLE: K1-385
- 84 BRUSHED NICKEL T-BAR: K1-384



85 BRUSHED BRASS BAR HANDLE: K1-381 86 BRUSHED BRASS T-BAR: K1-380



87 MATTE BLACK BAR HANDLE: K1-383 88 MATTE BLACK T-BAR: K1-382







91 ANTIQUE BRASS BAR HANDLE: K1-373 92 ANTIQUE BRASS T-BAR: K1-372



93 MATTE BLACK BAR HANDLE: K1-375 94 MATTE BLACK T-BAR: K1-374



95 ANTIQUE BRASS WIDE KNOB: K1-221 96 ANTIQUE BRASS KNOB: K1-223



- 97 PEWTER BOW HANDLE: K1-99
- 98 PEWTER KNOB: K1-104





99 BRUSHED ANTHRACITE D-HANDLE: KI-279 101 BRUSHED INOX LOOK D-HANDLE: KI-278 100 BRUSHED ANTHRACITE KNOB: K1-275 102 BRUSHED INOX LOOK KNOB: K1-274



103 BRUSHED BRASS D-HANDLE: K1-277 104 BRUSHED BRASS KNOB: K1-273



105 BRUSHED BLACK D-HANDLE: K1-280



107 ANTIQUE BROWN D-HANDLE: K1-214 108 ANTIQUE BROWN KNOB: K1-218



109 INOX LOOK D-HANDLE: K1-215 110 INOX LOOK KNOB: K1-219



111 MATTE BLACK D-HANDLE: K1-216 112 MATTE BLACK KNOB: K1-220



113 CHROME KNOB: K1-312 114 BRUSHED SATIN BRASS KNOB: K1-313





- 115 BRIGHT CHROME KNOB: K1-207
- 116 INOX LOOK KNOB: K1-209 117 ANTIQUE BROWN KNOB: K1-208
- 118 MATTE BLACK KNOB: K1-210

158



119 OAK KNOB: K1-113



- 120 CHROME D-HANDLE: K1-187 121 BRUSHED COPPER D-HANDLE: K1-201
- 122 BRUSHED NICKEL D-HANDLE: K1-317
- 123 SATIN BRASS D-HANDLE: K1-318



- 124 MIRROR POLISHED D-HANDLE: K1-202
 - 125 SILK POLISHED D-HANDLE: K1-204 126 POLISHED BRASS D-HANDLE: K1-205 127 BRUSHED BRASS D-HANDLE: K1-203
 - 128 MATTE BLACK D-HANDLE: K1-206



- 129 BRUSHED NICKEL D-HANDLE: K1-393/394
- 130 BRUSHED BRASS D-HANDLE: K1-389/390
- 131 MATTE BLACK D-HANDLE: K1-391/392



- 132 INOX D-HANDLE: K1-350
- 133 ANTIQUE BRASS D-HANDLE: K1-349 134 ANTIQUE GREY D-HANDLE: K1-348



135 ANTIQUE COPPER BOW HANDLE: K1-225 136 ANTIQUE BRASS BOW HANDLE: K1-226



137 ANTIQUE BRASS BOW HANDLE: K1-61



- 138 CHROME BOW HANDLE: K1-147
- 139 BRUSHED NICKEL BOW HANDLE: K1-148



- 140 CHROME D-HANDLE: K1-145 141 BRUSHED NICKEL D-HANDLE: K1-146



142 CHROME D-HANDLE: K1-165 143 INOX LOOK D-HANDLE: K1-166



- 144 CHROME D-HANDLE: K1-325
- 145 BRUSHED NICKEL D-HANDLE: K1-326



- 146 BRUSHED NICKEL D-HANDLE: K1-388
- 147 BRUSHED BRASS D-HANDLE: K1-386 148 MATTE BLACK D-HANDLE: K1-387



150 BRUSHED NICKEL BOW HANDLE: K1-178



151 BRUSHED INOX LOOK D-HANDLE: K1-86



152 BRUSHED NICKEL D-HANDLE: K1-52/K1-53 (Available in various lengths)



153 BRUSHED NICKEL BAR HANDLE: K1-321/322 (Available in various lengths)





154 BRUSHED NICKEL BAR HANDLE: K1-184 155 POLISHED CHROME D-HANDLE: K1-164



156 INOX LOOK BAR HANDLE: K1-354 157 INOX LOOK T-BAR: K1-353



158 BRUSHED BRASS BAR HANDLE: K1-352 159 BRUSHED BRASS T-BAR: K1-351



160 BRUSHED BLACK BAR HANDLE: K1-356 161 BRUSHED BLACK T-BAR: K1-355



- 162 BRUSHED BLACK TRIM HANDLE: K1-345/346/347
- 163 BRUSHED BRASS TRIM HANDLE: K1-339/340/341 164 BRUSHED INOX TRIM HANDLE: K1-342/343/344
- (Available in various colours & lengths)







167 BRUSHED BRASS TRIM HANDLE: K1-334 168 BRUSHED BRASS TRIM KNOB: K1-333



169 BRUSHED BLACK TRIM HANDLE: K1-338170 BRUSHED BLACK TRIM KNOB: K1-337



171 CHROME TRIM HANDLE: KI-24/244
 172 MATTE BLACK TRIM HANDLE: KI-248/251
 (Available in various lengths)



173 CHROME TRIM HANDLE: KI-227/230174 MATTE BLACK TRIM HANDLE: KI-234/237 (Available in various lengths)



Scan here to discover Handle options











Handleless rails

Complementary or contrasting, whatever your style or personality, you can create a true handleless kitchen or living space that is striking as it is sleek; with rails available in a selection of finishes. Select any shade within our Colour Palette as well as our Express options shown below.

See page 179 to view our 32 paint to order colour palette





Express colours

Paint to order





BRASS HANDLELESS RAIL



GRAPHITE HANDLELES

Furniture legs

Our furniture legs have been specially selected to enhance the wide range of freestanding complementary furniture pieces that can be created to further enhance your living space.








Beautifully lit

A carefully considered kitchen lighting scheme can completely transform the look and feel of your space. From meal prepping to entertaining friends around the table, your choice of lighting not only sets the mood, but it can also enhance key design features. We offer a range of LED lighting solutions for various furniture applications to meet both your practical and aesthetic needs.





Discover more

Task lighting

Sufficient lighting is a must in task based areas where hobs, sinks and even worktops are in use, as this aids safe cooking, washing and prepping. A range of LED options are available in aluminium and an on-trend matte black finish.

Mood lighting

Lighting that creates ambience in a kitchen setting can provide the most stunning effect and can transform a kitchen space better than anything else. Opt for recessed LED lighting under worktops, concealed above wall cabinets or even along the bottom of base units.

Convenience lighting

Combine beautiful, functional lighting with everyday practicality through a range of switches and control modules for ultimate convenience. Choose from a range of wireless touch switches or control lighting from your smartphone via a Wi-Fi app, or through voice control systems such as Amazon Echo or Google Home.











Beyond the kitchen

From pantries, boot rooms and laundry rooms to drinks dressers and home offices, our offering continually evolves to match the ever-changing needs of homeowners and their lifestyles.

Available in a wealth of designs, finishes and colours, the STORI collection allows you to customise your space to your exact requirements.





Our versatile range allows for design continuity between various living zones with both freestanding and fitted complementary furniture options available.

From side tables and consoles, to coffee tables and media units, you can perfectly adorn your spaces with stylish furniture built to last.







Scan here to discover STORI living spaces





Reset & refresh

The bedroom is a sanctuary, a place to unwind from busy, everyday life. This makes STORI a natural choice for those seeking stylish, functional bedroom furniture. Our stunning collection includes traditional and contemporary styles in a range of colours and finishes, in addition to Made to Order options for something truly bespoke.


Transform the look and feel of your home and create your own inner sanctuary with a STORI bedroom.







Scan here to discover STORI bedrooms



Colour palette for Kitchens & Living Spaces



Looking for a specific hue? Speak to your retailer about our Colour Match Service, available in selected ranges.

Oak stains



Oak stains can be applied to: Rezana and Tavola.

Kelso stains













Can be applied to Kelso only.

Ferro paints













Metal paints can be applied to Ferro only.



Door selector



Paint to order





Aldana



Clifden



Ferro



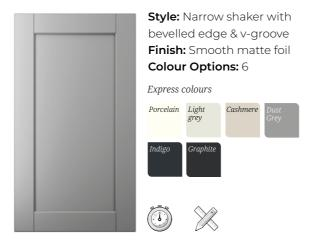
Harborne



Arrington



Dawson



Florence



Jacobsen



Belgravia



Ellesmere



Georgia



Jefferson



Door selector



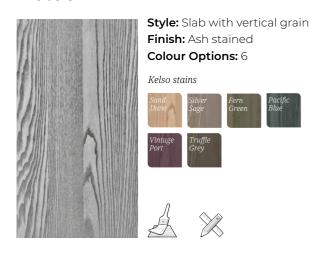








Kelso



Kensington



Madison



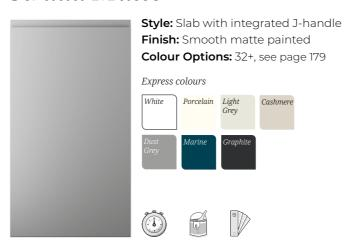
Rezana



Strada Gloss



Strada Matte



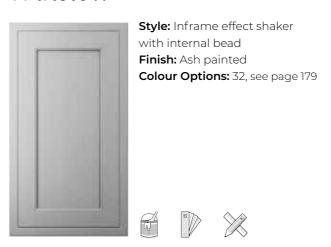
Tavola



Wakefield



Winslow



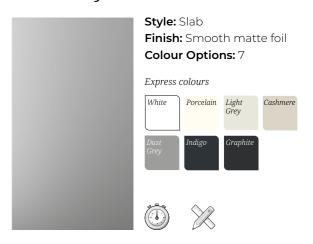
Zola Gloss



Zola Matte



Zola Soft-Matte



Door care & maintenance

With appropriate care and maintenance, our doors and accessories are designed to provide years of reliable service. To keep it in the best possible condition, please follow the simple guidelines below.

Frontals are designed for domestic use, we recommend that each area / cabinet is maintained within domestic temperature and humidity levels. We recommend a temperature range of 16°C - 24°C and a relative humidity range of 40% to 60%.

Please note your guarantee may be adversely affected if used for non-general domestic environments.

INSTALLATION ADVICE

Pre Installation

Ensure that all new-builds or newly plastered rooms have been left to environmentally stabilise prior to the installation of new doors. Doors must not be installed in a damp, or moisture-rich environment as it will cause undesirable movement in the joints and panels of the door. A hygrometer should be used to assess conditions.

To help minimise any potential damage to the area whilst you are installing it, please read and adhere to the following instructions and recommendations:

- We would advise that you make an initial check to confirm that you have the correct quantity and size of fascias; you can do this by referring to the labels attached to the outer packaging.
- Ensure that you fully inspect each individual fascia prior to attaching the hinges. Claims for damage to the fascia will not be accepted after the hinges have been attached.
- Do not stack the doors on their ends on any hard surface; this can cause chipping and scratching along the edge of the fascia, especially on the handle edge of ranges with an integral handle. Prior to fitting, the fascias should be stored flat, ensuring that they are not resting on any dirt or debris that may damage or mark the finish.
- Take extreme care when stacking the fascias with hinges attached to ensure that the hinges do not mark other fascias. Do not lean the fascias against one another, or against any surface without proper protection in-between
- You should take extreme care not to put the door down with excessive force on any edge, especially the handle edge, as this will cause crushing/impact damage on these edges.
- If the fascias are attached to the carcase, then you should carefully remove the fascias by unclipping the hinges and storing these flat in a clean safe environment away from your working area, utilising the packing materials from the units.
- Take extreme care when unpacking the fascias and do not use sharp blades to cut away the packaging.
- Where cutting/scribing décor panels and trim, you must use a sharp quality saw blade of the appropriate grade for fine-cutting, or a suitable router. Small chips can appear along the cut-edge, and so extra care must be

taken to minimise the risk of chipping. Using a blunt or inappropriate saw blade will produce a poor finish, and this will not be covered by the guarantee.

- All cut edges should be sealed against moisture ingress using a suitable water-resistant sealant/adhesive prior to installation.
- When attaching the hinges, place the fascia face down on a soft, clean surface, ensuring that there is no grit, sawdust or other matter underneath that can damage the surface of the fascia whilst the hinges are attached. It is good practice to place a sheet of clean cardboard between the fascia and the flat surface prior to attaching the hinges.
- If the hinges are 'knock-in' type. Use a rubber mallet to knock the hinges into the fascia without using excessive force
- Once the hinges have been attached to a door, hang the door on the unit straight away to avoid damage. Do not stack the doors with the hinges touching other doors, as this can cause scratches or marks to the other fascias.
- On Painted Products: Any fine chips along the cut edge should be smoothed with a fine grade sandpaper prior to fitting.
- All trims are supplied in long lengths and need to be cut down on site, using the appropriate tools.
- When fitting the plinth, ensure that you check the dimensions of any adjacent appliances. On occasion, the plinth may need to be pulled forward to ensure that it clears the front of the appliance. This can be achieved by fitting blocks using off-cuts to the rear of the plinth prior to attaching the plinth clips, to step the plinth forward from its normal position.

GENERAL CARE

Heat & Moisture

As with all furniture the most common problems found occur due to excessive or prolonged exposure to heat and/or moisture.

- Spills and condensation on fascia should be cleaned and dried immediately. Particular attention must be paid to the sink area and wet appliances as damage caused as a result is not covered by warranty.
- Dishwasher doors should not be opened mid cycle or immediately at the end of a cycle. Damage caused by the excess steam will not be covered by warranty.
- Appliances that create steam (e.g., steamer, coffee maker, kettle, steam mop, etc) should not be placed underneath cabinets or near units where condensation may form.
- Care must be taken when washing floors and worksurfaces to prevent liquid accumulating on or adjacent to plinth and panels. These areas should be dried thoroughly after cleaning.
- Appliances that generate excessive heat such as toasters, air fryers, microwave ovens, etc, should be correctly ventilated and not placed under or near units.

Light & Colour

The colour of doors and drawer fronts may appear mismatched in colour. This apparent mismatch is sometimes the effect of differing light conditions within your space, (known as metamerism). To check your doors and fascia you should place them side by side in natural daylight for comparison.

Please note that after a period of time, it is normal for the colouring of units to mellow in colour. In particular, timber & light lacquered surfaces change colour have a certain tendency to "yellow with age." This is not a manufacturing fault and is due to exposure to light. The product material, finish and the intensity of exposure will affect the rate of change. Due to this, we advise that colour change is taken into consideration when replacing or fitting new doors sometime after the original units has been installed, as replacements may not be an exact colour match. This also should be taken into consideration when choosing colours from samples and swatches and it is therefore recommended that samples/swatches are changed regularly.

Cleaning advice for all door types including Timber, Painted. Foil & Gloss

- Periodically clean the interior and exterior surfaces of the door using a soft, damp cloth. Wipe dry all surfaces after cleaning.
- Do not use wax-furniture polish, abrasive or aggressive cleaners, bleach, or other hypochlorite (chlorine) based cleaners, multipurpose cleaners, dilutes, acetone, alcohol, solvent, or similar products on the door, as this will damage the surface; additionally wax and polishes leave a residue build up that is difficult to remove. Only use a 5% soap, 95% water (liquid soap) solution, wiping with a damp (not wet) cloth, finally drying with a soft, clean
- Do not expose the doors or panels to temperature in excess of 60°C (140°F) (approximately the temperature of washing up water).
- Dust with a soft cloth only.
- Never use any abrasive pads or abrasive cleaners on the furniture.
- If using glass cleaner to clean your glass doors be careful
 not to damage the finish of the door and cabinet parts
 while cleaning. Do not spray glass cleaner directly on to
 the glass or cabinet parts as this may discolour the finish
 of your cabinets. Instead, spray a small amount of cleaner
 on to a lint free cloth or paper towel then wipe the glass.
- Ensure all cooking splashes, spills and condensation on the fascias/panels are wiped immediately with a damp cloth; and dried immediately.
- If the surface of the product is exposed to any oil-based substance (for example olive oil, butter, margarine or cooking oil), the spillage must be wiped away immediately to prevent staining.

Foil & High Gloss Finished Doors - additional care advice

Foil/Lacquer coated products are manufactured from the highest quality materials. Your gloss doors will come with a protective film over the front. You should remove this only after they are installed as the curing process continues for around 72 hours after the film is removed. This means the doors will be liable to scratching and other marks. You should avoid cleaning the doors for at least a few days to prevent any marks appearing on the surface.

Moisture: Please be careful not to puncture the foil melamine lacquered surface of your panels. These should be kept dry to prevent moisture ingress.

Light: If the doors are supplied with a protective film on the face they must not be directly exposed to sunlight. Once installation is complete, carefully remove the protective film from the front of the fascia.

There are a number of products available which are designed for cleaning high gloss doors, but plain water can be used for regular cleans. Always use a lint free soft cloth and use a circular motion to achieve a high buff. Micro-fibre cloths are perfect for achieving a high shine with little effort. High gloss doors may show fingerprints, which can be easily cleaned with a soft cloth.

Sanded (raw) Doors

Cleaning: sanded products are unfinished and therefore the care of these doors will depend on the type of finish applied, e.g., paint, stain, wax etc., see above for care guidance.





To find your nearest retailer visit STORICOLLECTION.COM

